

Gilbert Colvin Primary School Year 4

Meet the Teacher

September 2024



Welcome from the Year 4 team!

- Teacher Mrs Afzal
- Teacher Miss Dawson
- Phase Leader Mrs Twyford

Uniform expectations

Lots of useful information can be accessed from our website. Look for the 'Parents' tab on the homepage.

www.gilbertcolvin.co.uk


Some uniform reminders:

- No Smart watches or jewellery. Only plain stud earrings are allowed.
- Pupils should wear sensible black or navy shoes or black trainers. No other colour trainers please. If there's a short term challenge with this, please let the school know.

Teachers will let parents know if their child is not wearing the correct uniform.

On PE days children come to school in their PE kit-

- Trainers
- A pair of black jogging bottoms (Outdoor P.E.)
- A pair of black shorts (Indoor P.E.)
- White T-shirt
- School Sweatshirt





Children can wear uniform with our school logo on or uniform widely available from the high street. Logo uniform can be ordered from our supplier, https://khalsaschoolwear.co.uk/



- Plain black shoes or plain black trainers
- · Grey or black skirts or trousers
- · White shirts or white polo shirts
- Royal Blue sweatshirts/cardigans

Children will also need a school book bag (we do not have storage for large rucksacks).





Positive not punitive

We have a values based, positive behaviour system. We discuss with our classes what good learning behaviour looks like and how we can show that we are 'Ready to Learn'. This is closely linked with what it means to be a pupil at Gilbert Colvin and the school's values of *courage*, *perseverance* and *integrity*.

Green Trackit points and certificates are awarded for positive behaviours. Pupils are asked to reflect upon their behaviour if there are more serious incidents. Parents are informed if pupils have had 'reflection time'.

Inclusion Team

Some children may have additional support and work with our ELSAs individually or in small groups.

Mrs Begum – Inclusion Manager/SENDCo Mrs O'Sullivan – ELSA (Emotional Literacy Support Assistant) Miss Collins – ELSA (Emotional Literacy Support Assistant)

Behaviour Policy

This can be read on our website https://www.gilbertcolvin.co.uk/page/?title=Policies&pid=20



Behaviour – visible consistencies

This is how we do it here. Whatever happens at home, in school, we have an agreed set of behaviours that teachers will be modelling and we will expect from the children.

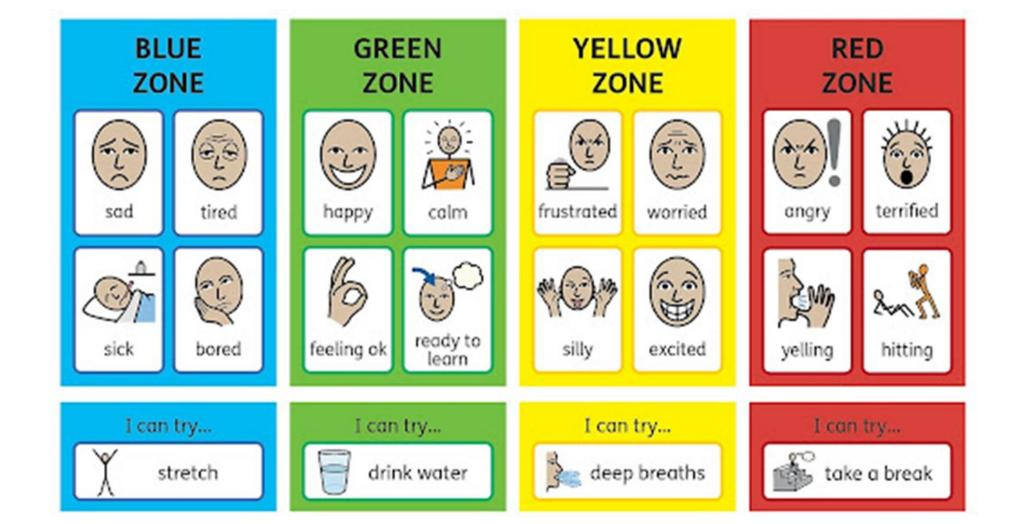
As a whole school, we are focusing on: greeting each other, walking (not running), being kind to each other in the playground.

Behaviour for learning – in classes. This will be more specific and linked to positive learning behaviours and the Gilbert Colvin values of *courage*, *perseverance* and *integrity*.

Consequences hold – good behaviours don't cancel out the bad ones. For more serious incidents, children will be asked to write a brief reflection to think about their behaviour choices. We will let you know if that's happened.







Curriculum – what we will be covering this half term



English

- Reading and discussing a play script.
- Understanding the purpose, structure and conventions of a play script.
- Writing a detailed setting description for a scene in play.
- Explore and understand characters focusing on feelings and actions.
- Spelling words using a variety of suffixes and know how they change a word.

PHSE

- Establishing class and school expectations.
- Reminders of school values of kindness, perseverance, integrity and courage.
- How to be a good learner and good classmate.
- Being a good school citizen.
- Understanding who is in my school community and the different roles.
- Understanding how democracy works through the school council.

<u>Science</u>

Compare and group materials together, according to whether they are solids, liquids or gases.

Observe that some materials change state when they are heated or cooled, and measure or research the temperature at which this happens.

Year 4 Autumn 1

Mathematics

- Consolidating understanding of place value to order numbers greater than 1000
- Adding and subtracting four-digit numbers using the column method and explaining appropriate strategies including regrouping.
- Solving word problems with four-digit numbers
- Rounding numbers to the nearest 10, 100, 1000.

DT

- Evaluating existing jewellery boxes and purpose.
- Looking at what makes a good box and effectiveness
- Designing and evaluating the jewellery box-how successful is the design?
- To measure accurately and use techniques to join and finish.

<u>History</u>

- Introduce the Romans
- Map work
- Boudicca
- Ruling system
- Roads and buildings
- Impact of the Romans
- Life before the romans

Physical Education

Basketball invasion game defending and attacking

Gymnastics-partner balances

<u>Music</u>

Musical structures how does music bring us together?

Religious Education


What does it mean to be a Hindu?

To understand the meaning of the Aum symbol and to recognise that in Hinduism Brahma is the creator Vishnu the sustai Shiva the destroy To name some of the scriptures and how they are used by Hindus

English – how we teach reading at Gilbert Colvin



- Nursery Year 2 Read Write Inc phonics programme
- Year 2 Year 6 Reading VIPERS programme
- All children read core texts as part of their English lessons
- Children have story time at the end of the day
- Children in KS2 have daily independent reading for pleasure time

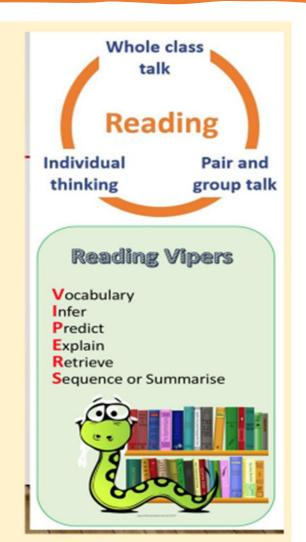


English – how we teach reading at Gilbert Colvin



VIPERS reading

- Whole Class Reading is the lesson in which children study specific texts and extracts from high quality books to learn and refine their skills in reading and comprehension.
- Children use the 'VIPERS' framework to help break down the individual skills required to read and comprehend a text fully.
- These skills are taught individually and build up over time throughout Key Stage 2, until children can read fluently and comprehend fully.



English – how we teach reading at Gilbert Colvin



Accelerated Reader



- Accelerated Reader is the system we use in school (years 2 6) to find your child a difficulty-appropriate and age-appropriate book to read that will ensure they continue to make progress.
- Children complete 'Star Reader Tests' that give your child a numbered range from which your child can choose books from within. For example, they may have a range of 3.2 4.5. They would then begin on a book levelled 3.2 and can read their way through up to books levelled 4.5.
- This range ensures children do not read books that are too difficult for them and allows the child the ability of free choice whilst being guided within a range so they can choose books that meet their interests.
- Children can complete a quick quiz at home after they have finished reading the book to check that they have understood what they have read.

English – how we teach writing at Gilbert Colvin



- Writing is taught during the designated, hour long, English sessions.
- Writing is based on high quality texts that drive teaching and learning in these sessions
- Children learn a range of literary features to apply to their writing.
- Children have the opportunity to write a variety of different types of writing across the year.
- Children follow a 5 step writing process, in which they plan, write, revisit, edit and publish their work.
- A variety of text types and high quality models of writing are used to support pupils, allowing the children to see how the literary skills learnt in lessons are used effectively in a broad range of genres.
- Writing, at Gilbert Colvin, always has a purpose and an audience.
- Alongside this, children are taught about spelling, handwriting, grammar and punctuation.

How we teach maths at Gilbert Colvin



- We follow a progressive and ambitious scheme in years 1 6:
 Mathematics Mastery
- It promotes deep, mathematical thinking with connections made across the curriculum
- Lessons follow a 6-part structure, giving children lots of time for rich discussions and 'doing' the maths
- Children use manipulatives so they can 'see' the maths
- Focus on fluency, alongside problem solving and reasoning
- CPA approach (concrete, pictorial, abstract)





- The multiplication tables check (MTC) is statutory for all year 4 pupils in England
- The purpose of the MTC is to determine whether pupils can recall their times tables fluently, which is essential for future success in mathematics. It will help schools to identify pupils who have not yet mastered their times tables, so that additional support can be provided.
- In 2024, schools must administer the MTC to all eligible year 4 pupils between Monday 3 June and Friday 14 June.



Homework

Homework is sent directly to parents each Friday on School Ping.

Please let us know if you are unable to access the homework.

Homework Expectations Per Learning Phase:

EYFS		
Time	Area	Task
Daily	Reading	1 x Read levelled RWI book
		1 x Read along for pleasure book
14/	Phonics	High frequency words and sounds book
Weekly	Read Write Inc. Phonics	Weekly activity links given
Fortnightly	Maths	A piece of Maths homework will be sent home fortnightly. Other suggested activities to do at home.
Termly	Project/Creative	Suggested trip to a place of interest Outside learning
		Cooking together Key Stage 1
Time	Area	Task
Daily	Reading	2 x Read levelled RWI book or 1 x Accelerated Reader book
Dany	Reading	1 x Read along for pleasure book
	Phonics / Spellings	High frequency words and sounds book / spelling words given by class teacher
Weekly	Phonics (Year 1)	Read Write Inc. activities set
	Spellings	Spelling Shed activities
	SPAG	Answer set questions on www.spag.com
	Maths	Answer set questions on www.maths.co.uk
Termly	Project/Creative	Topic Research
		Suggested trip to a place of interest
		Creative project
		Outside learning
		Cooking together
		Key Stage 2
Time	Area	Task
Daily	Reading	Accelerated Reader book
	Spellings	Spelling Shed activities
	Times Tables practice	TTRS (Times Tables Rock Stars)
Weekly	Reading	Accelerated Reader Quiz
	SPAG	Answer set questions on www.spag.com
	Maths	Answer set questions on www.maths.co.uk
Termly	Project/Creative	Topic Research
		Suggested trip to a place of interest
		Creative project
		Outside learning
		Cooking together
		Media/Computing Project







- Jeans for Genes Day 20st September
- Black History Month October
- Harvest Festival
- Class trip Maple 3/10 Hazel 10/10
- Quidditch Day 4th October
- 'Bring and Share' event 18th October
- Library visit 23/10 (Maple) and 5/11 (Hazel)





- Please ensure your child arrives at school promptly (before 9am) so that they don't miss any learning
- Check School Ping daily for messages, email and homework
- Look at what your child will be learning each term by exploring our 'curriculum' part of the website
- Make sure your child reads every day and sign their reading record
- Talk to your child about what they have been learning each day
- Screen time at home could include Times Tables Rockstars, Spelling Shed and (anything else you suggest)





- Please send your child in wearing their PE kit on Wednesday.
- Children can bring in their own water bottles. These can be filled at the sink in their classroom.
- If parents want to speak to the class teacher, either speak to the teacher on the playground or arrange an appointment through the school office.
- Check the weekly newsletter for important dates.
- If parents have concerns about their child, speak to the class teacher. If it needs to be escalated, arrange a meeting with the phase leader. Concerns or queries may be passed on to the Assistant Headteacher, the Inclusion Manager, Deputy Headteacher or Headteacher.